DINGLI Exceed · New Height

Performance

Max. Occupants

Travel Speed(Stowed)

Travel Speed(Raised)

Max. Working Slope

Turret Rotation

Weight

Platform Rotation

Gradeability

S.W.L

SPECIFICATIONS

| 28.60m | 93ft 10in |
|--------------------|---|
| 26.60m | 87ft 3in |
| 21.90m | 71ft 10in |
| 21.30m | 69ft 11in |
| 11.50m×2.50m×2.96m | 37ft 9in×8ft 2in×9ft 8in |
| All Applicable | All Applicable |
| 2.44m×0.91m | 8ft×3ft |
| 1.61m | 5ft 3in |
| 0.41m | 1ft 4in |
| 2.80m | 9ft 2in |
| 1.87m/3.22m | 6ft 2in/10ft 7in |
| 385/45-28 | 385/45-28 |
| | 26.60m 21.90m 21.30m 11.50m×2.50m×2.96m All Applicable 2.44m×0.91m 1.61m 0.41m 2.80m 1.87m/3.22m |

454kg

3

45%

6.0km/h

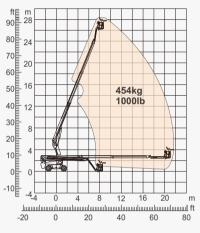
1.1km/h

X-5°/Y-5°

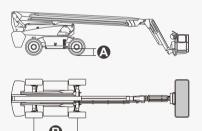
180°

360°Continuous

ENGINE



Range Of Motion





40565lb

1000lb

3

45%

3.7mph

0.7mph

X-5°/Y-5°

180° 135°

360°Continuous

| Power | | |
|------------------------|-----------------------|-----------------------|
| Diesel Engine | Deutz TD2.9 L4/55.4kW | Deutz TD2.9 L4/55.4kW |
| Emergency Power System | 12V | 12V |
| Diesel Tank | 135L | 35gal |
| Hydraulic Tank | 165L | 43gal |



Exceed New Height



BT28RT Modular Boom Series

FEATURES

Standard Items

- 2.31m(7ft 7in) Jib
- Front Oscillating Axle
- Four-Wheel Steering
- Four-Wheel Drive
- Self-Leveling Platform
- 180° Left And Right Swing Platform
- Proportional Joystick Controls
- Thumb Rocker Steer
- Drive Enable
- Ac Power Cord To Platform
- Tilt Alarm
- Descent Alarm
- Flash
- Horn
- Hour Meter
- Integral Integrated Special Drive Axle For Construction Machinery
- 360° Continuous Turntable Rotation
- Positive Traction Four Wheel Drive
- Platform Load Sense System
- Fault Diagnosis System
- Operator Anti-crushing Protection System
- Harsh Environment Kits
- 12V DC Auxiliary Power
- Deutz D2.9 L4 55.4kW /2600rpm Diesel Engine
- Hydraulic Oil Radiator
- Anti-restart Engine Protection
- Anti-reverse Engine Device
- Auto Engine Fault Shutdown







Jib





Telescopic Boom-BT


Working Height-28m

Diesel Engine

Rough Terrain-RT







454kg-Heavy Load



Anti Extrusion Device

Multiple Steering Modes

ZHEJIANG DINGLI MACHINERY CO., LTD.

Address: No.188 Qihang Road,Deqing,Zhejiang P.R.C 313219 Telephone: +86(572)8681688

E-Mail: export@cndingli.com

Https://en.cndingli.com

Due to continuous technology updates, technical parameters are subject to change without notice. This picture book is for reference only, the actual product shall prevail. The copyright is owned by zhejiang dingli, any content may not be copied for any purpose without written permission. 2025-03

